VIBE ACTIVITIES



Healthy Recipe – Seaman Dan's Torres Strait Sambal page 27



Seaman Dan's Torres Strait Sambal

Here's one of Uncle Seaman Dan's favourite recipes for a Torres Strait Island meal, spicy sambal from South East Asia, as shared with us by his nephew Bob Salam.

Dan



METHOD

INGREDIENTS

₭ 4 onions diced 券 4 tomatoes diced

Any of the following can be used: chicken giblet, lamb hearts, bacon,

₭ 6 cloves garlic chopped fine

券 5-6 birds eye chillies chopped fine Ӿ 2 tbsp belachan paste 2 tbsp oil for cooking

prawns, squid or tripe: approx. 1 kg.

 Parboil giblets, hearts, tripe, if using them, others can be left raw, chop up fairly fine.

2. Heat oil and fry onions, tomatoes, chilli and garlic until tender. Add belachan paste and cook until all is combined into a nice sauce.

3. Add giblets or whatever and simmer gently for approx 30 minutes, stirring frequently.

4. Don't use salt as the belachan paste is salty!

5. I like to puree the chicken giblets and make a dip (hot). Nice on biscuits or even toast. You can experiment with this recipe and adjust the amount of chillies and belachan to suit your taste. Suitable to freeze, microwave to defrost.

ENJOY!

DISCOGRAPHY

- Follow the Sun (2000) • Steady, Steady (2002)





Island Way (2005)

Somewhere There's An Island-Best of 1999-2006 (2007)

Sailing Home (2009)

ber 2012 27



Seaman

Born on Thursday Island in 1929, Henry

Gibson 'Seaman Dan' is one of our most treasured singers and performers. In the late

1940s and 1950s, Seaman Dan worked as a

boat captain and pearl diver and his music

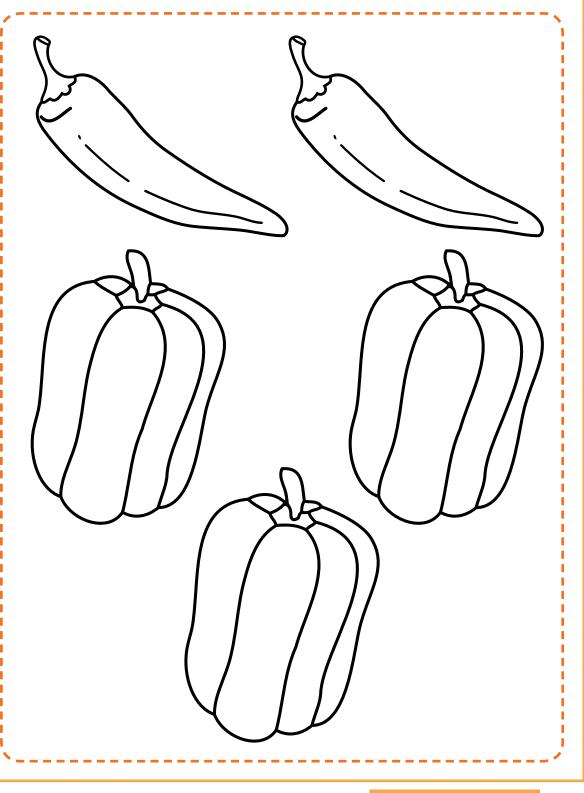


Page 1

It's springtime, a time when lots of fresh vegetables are ready to pick. Sambal is a sauce made from hot chilli peppers. It goes with just about anything and tastes great!

ACTIVITY 1 CHILLIS AND CAPSICUM

1 Chillis are part of the capsicum family. Colour the chilli peppers green and red. Capsicum grow in lots of different colours. Colour these in green, red and yellow.



ACTIVITY 2 SPRINGTIME

1 Practice writing the name of the season.



sprino

2 Write the name of the season under the picture.




3 Draw another spring flower.




ACTIVITY 3 MISSING VOWELS

1 Look at each spring picture and fill in the missing vowels for each spring word.



ACTIVITY 4

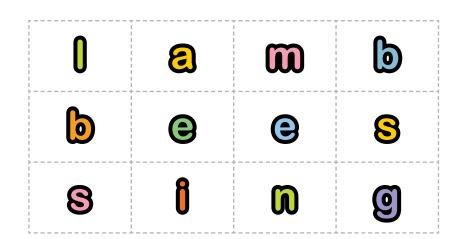
1 Look at the spring pictures in each row. -Circle the picture that is different.



2 Draw your own spring pictures.

ACTIVITY 5 WORD SCRAMBLE CUT AND PASTE

1 Cut and paste the letters in the top table to spell the spring words in the bottom table.



lamb		
bees		
sing		

2 Cut and paste the picture under the correct word.







Page 6